Vehicle Crossings



Customer Information

Thank you for your recent enquiry regarding constructing a vehicle crossing at your address.

This information pack contains all the information you need to obtain a quotation for a crossing from an approved contractor.

Hull City Council now allows vehicle crossings to be constructed by a number of approved contractors through the issuing of a road works permit.

General Information

- It is important to remember that once a crossing has been constructed it remains part of the highway and Hull City Council will be responsible for its maintenance, in addition parking is not permitted on the crossing once it has been constructed. Your vehicle must not overhang the footpath when you park within your property.
- Crossings are constructed in tarmac however in some instances other materials may be approved for use.
- If after completion of your vehicle crossing you encounter problems with other vehicles obstructing the access on a regular basis, and this persists over a prolonged period of 6 weeks or more, you should contact the Transport Development Team via Hull City Councils call centre on telephone number 01482 300300 who will advise on any action that can be taken.
- Please note it is an offence to construct a vehicle footpath crossing without the appropriate approval and roadworks permit. To do so may result in prosecution.
- Access from certain streets is restricted see page 8 for details.
- You may need planning permission please read the following notes carefully.

How To Obtain A Quotation

Step 1 – Planning permission

If your crossing is to be constructed on a classified road or in the Avenues/Hymers Conservation Area, planning permission will be required. Please see enclosed list of classified roads (pages 7, 8 & 9) and a map of the Avenues/Hymers Conservation Area (page 10/11). To obtain a planning application form please ring 01482 300300 or go to www.hullcc.gov.uk/planning

If you do need permission you should speak to a planning officer about the information needed to make an application and the usual need for adequate turning space within your garden. (Minimum length 10.3 metres, minimum width 7.3 metres)

Note: Planning approval may be obtained by your chosen contractor on your behalf; if you wish to do this please instruct your contractor to do so when requesting a quotation.

Planning permission for hard standings constructed after 1st October 2008

From 1st October 2008 new regulations have been introduced regarding the construction of hard standings within your property. To summarise these regulations rainwater falling onto your hard standing must not then drain across the public footpath, verge or carriageway. In addition if rainwater cannot drain onto a soil or grassed area and the surface of the hard standing is anything other than gravel, planning permission may be required for the new hard standing that is to be constructed within your property. Please ring 01482 300300 to contact a member of our planning department for further information.

Step 2 - Complete the vehicle crossing application form

All requirements listed on the application form need to be met in order for the application to progress. (See pages 4, 5 & 6 for application form)

Step 3 – Choose your contractor

Send the completed application form to contractors of your choice from the list supplied for a quotation for the works. (See page 11 for contractor list)

Note: Some contractors may charge for a quotation.

Step 4 – What happens next

The contractor will obtain planning approval if required / requested and provide you with a quotation for the works.

If a Council owned tree needs to be removed in order for the vehicle crossing to be constructed, the highway inspector will inform your chosen contractor. The contractor will then contact an arboriculture inspector from the Urban Forestry department. The arboriculture inspector will determine if the tree can be removed or not.

The contractor's quotation will cover the design of the crossing, and all works required in the public highway this could include any diversion of public utilities equipment such as telegraph poles, hydrants etc and the relocation / removal of council equipment such as street lights, street trees etc.

The contractor will design the crossing in accordance with Hull City Councils standard vehicle crossings drawings. Alterations to the standard may be permitted but these will need to be agreed beforehand with a Highway Inspector.

On acceptance of the quotation the contractor will require full payment for the crossing in advance of the works.

The contractor will then obtain a permit from Hull City Council to construct the crossing.

On issue of the permit the contractor will be able to advise you of a start date for the works to be carried out.

Vehicle Crossing Application Form

Yes / No*
Yes / No

Crossing Details		
Address crossing is to be constructed (If different from above)		

^{*}Please note if you are **not** the property owner, written permission from the property owner needs to be submitted with this application form.

Position of the crossing (Tick as appropriate)	Front of property Rear of property Side of property
Type of crossing	
☐ Single ☐ Double* (Serves 1 property) (Serves 2 properties)	☐ Extension to existing crossing
*Double Crossings Note: Written permission will crossing can be constructed at their address, ar	·
For Double Crossings please state adjoining pro	pperty number

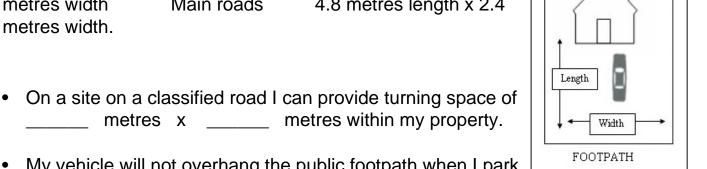
In order for a quotation to be provided and for the crossing to be constructed please read carefully and confirm the following requirements:-

- The crossings will not be constructed within 10 metres of a junction (15 metres on a more important road) as this presents a potential danger to other road and footway users.
- Enough room at the property exists to park an average sized vehicle. (residential roads require a distance of 4.3 metres in length within your property and main roads 4.8 metres, confirmation of which your property falls under can be obtained from the inspector).
- Any gates required to the access MUST NOT be allowed to open outwards over the footpath or verge.
- A hardstanding (block paved / flagged / concrete / tarmac / gravel) for a vehicle must be constructed prior to the crossing being built.
- Section 163 of the Highways Act states that it is an offence to shed water from any part of the premises onto the public highway.

NOTE: - sometimes we may refuse permission for a crossing to be constructed therefore we suggest that you wait for approval to be granted before you carry out any works to your property, for example construct a hard standing to park your vehicle on or install gates etc.

- I own the property or can prove that I have the property owner's permission for a crossing to be constructed.
- I will provide the landowners written permission to cross any private land between my property and the public highway.
- I can cross the footway / verge at right angles (90°) onto a minimum hardstanding area:-

Residential roads 4.3 metres length x 2.4 4.8 metres length x 2.4 metres width Main roads metres width.



My vehicle will not overhang the public footpath when I park within my property.

Signed Date......

Please send the completed form (both pages) to contractors of your choice (from the approved contractor list) for a quotation to be prepared.

Restricted Streets:

Barnes Road

Barnes Way

Connaught Road

Richmond Lane

Richmond Way

Runnymede Avenue

Runnymede Lane

Shinewater Park

List Of Kingston Upon Hull Classified Roads

A Classification Roads:

Anlaby Road – A1105 (Ferensway to Boothferry Road)

Askew Avenue - A1166

Beverley Road - A1079

Boothferry Road – A1105

Brighton Street - A1166

Clarence Street – A165 (Holderness Road To Great Union Street)

Clough Road - A1165

Cleveland Street - A1165

Clive Sullivan Way - A63 (T)

Castle Street A63 (T)

Ennerdale – A1033 (Sutton Road To Dunswell Roundabout Via Thomas Clarkson Way And Raich Carter Way)

Ferensway – A1079

Freetown Way - A165

Ganstead Lane - A165

Garrison Road - A63 (T)

George Street - A165 (Freetown Way To North Bridge)

Great Union Street – A1165 (From Clarence Street To Garrison Road)

Hedon Road – A1033 (T)

Hessle Road - A63 (T) (Castle Street To Clive Sullivan Way)

Hessle Road – A1166 (Brighton Street To Askew Avenue)

Holderness Road - A165

Holwell Road – A1033 (South Of Sutton Road)

Mount Pleasant - A1033

New Cleveland Street – A1165

North Bridge – A165

Stoneferry Road – A1033 (Holwell Road To Mount Pleasant)

Sutton Road – A1033 (Ennerdale To Holwell Road)

Wiltshire Road A1166 (North Side)

Witham - A165

B Classification Roads:

Anlaby Road – B1231 (Boothferry Road To City Boundary)

Cottingham Road - B1233

Leads Road - B1237

Main Road (Bilton) - B1238

Pickering Road – B1237 (Hessle Road to Boothferry Road)

Robson Way – B1237

Saltshouse Road - B1237

Classified Un-Numbered (Class Iii)

Albert Avenue

Alfred Gelder Street (Lowgate To Drypool Bridge)

Bricknell Avenue

Boulevard (Hessle Road To Goulton Street)

Calvert Lane

Calvert Road

Cavendish Road

Chamberlain Road

Chanterlands Avenue (Bricknell Avenue To Spring Bank West)

Church Street - Sutton

Commercial Road

County Road North

County Road South

Drypool Bridge

English Street

Fairfax Avenue

Goulton Street

Greenwood Avenue (Hall Road To Beverley Road)

Hall Road (Greenwood Avenue To Cottingham Road)

Hedon Road (Great Union Street To Mount Pleasant)

Hessle Road (Brighton Street To Rawling Way)

Hessle Road (Priory Way To Askey Avenue)

Holwell Road (North Of Sutton Road)

Ings Road (Cavendish Road To Holderness Road)

Jackson Street

Kingston Street (Commercial Road To English Street)

Laburnum Avenue

Lowgate (Market Place To Alfred Gelder Street)

Marfleet Lane (Maybury Road To Burma Drive)

Marfleet Avenue (West Side – Burma Drive To Hedon Road)

Market Place

Maybury Road

National Avenue (Bricknell Avenue To County Road North)

North Road

Preston Road (Southcoates Lane To Marfleet Lane)

Priory Road

Princes Avenue

Queens Road

Southcoates Lane

Spring Bank

Spring Bank West (Princes Avenue to Calvert Lane Roundabout)

St. Georges Road

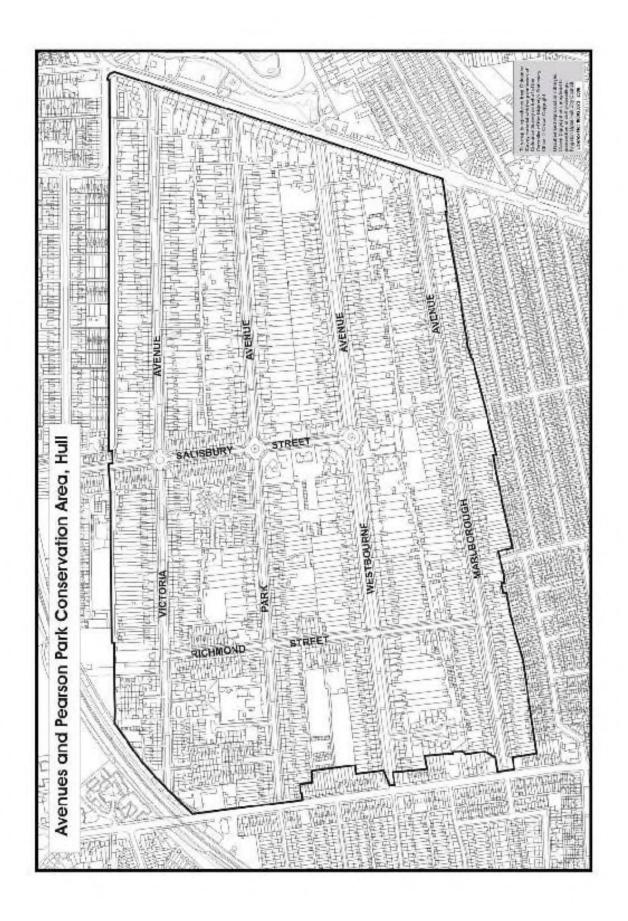
Sutton Road (Beverley Road To Ennerdale And Holwell Road To Cavendish Road)

West Dock Street

Walcott Street

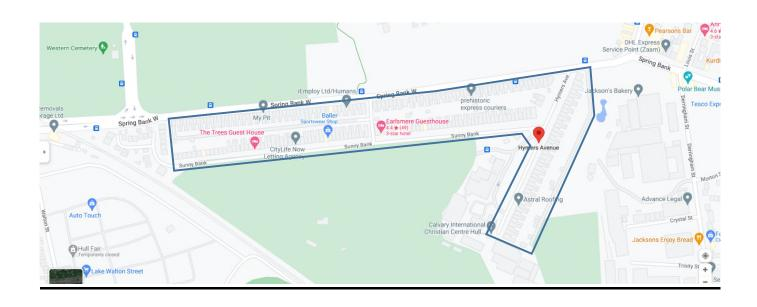
Wawne Road

Willerby Road



@live.

Hymers/Sunny Bank conservation Area.



Approved contractors – contact information

Company name	Address	Telephone number and contact name
AMBA Construction Ltd	29 Callerton Street Hull HU3 5BH	01482 563838 / 07795158156 John Perry Amba@redd.karoo.co.uk
Abstruct Groundworks & Driveways	17 Rosedale Avenue Hull HU9 2PL	<u>Timpearce87@gmail.com</u> 07834995775 / 01482 708778
Ambledon Civils LTD	41 Hambledon Close Kingston upon Hull HU7 6AR	07852749194 Paul Fowler ambledoncivils@outlook.com
Active Works	553 Holderness Road Hull HU8 9AA	Nigel Sisson Nigel.activeworks@gmail.com 01482447543/07976979826
A J Driveways	35 Farndale Avenue Hull HU9 2PH	John Redfern ajdrivewaysltd@hotmail.com 07412194824
Anderson Groundworks (Hull) LTD	Springfield Medow Garton Road Aldbrough Hull HU11 4QA	07932091336 / 01964 527125 Paul@andersongroundworks.com
All Aspect Groundworks Ltd	7 Overland Road, Cottingham, HU16 4PY	Steph_aag@outlook.com / Jamie_aagroundworks@outlook.com 07591814452 / 07549899243

BDS Yorkshire	Unit 55	01377 240403
	Kelleythorpe Industrial	info@bdsyorkshire.com
	Estate	www.bdsyorkshire.com
	Warfield Road	,
	Driffield	
	YO25 9FQ	
BSJ Civils Ltd	207 Gleneagles Park	Bsjcivils@aol.com
	Hull	
	HU8 9JS	07709837401
BRC Construction	21 Hall Leys Park	Matt Brooks
	Kingswood	BRC-Construction@outlook.com
	Hull	07885429547
	HU7 3GN	
	C.R.Reynolds Ltd	01482 637370
C R Reynolds Engineering	Redcliff Court	
, , ,	Redcliff Road	
	Hessle	
East Riding Groundworks and	103 Butterfly	07776 600 400. Paul
Fencing LTD	Meadows	07741 770000 Josh
	Beverley	Paul@eygws.co.uk
	HU17 9GB	
ELS Surfacing and Civils Ltd	Wilberforce Street	Tony Smith – 07455 189099
	Hull,Church Road	Ryan Andrews- 07966683555
	Romford RM3 0JU	Keith Richardson-07881093469
		Keith.richardson@els-group.com
EC Surfacing Ltd	Europa Way, Brigg	Elise Huxford –
	DN20 8UN	elise@ecsurfacing.co.uk
		01652 657651

Humberside Fencing & Landscaping	1039 Anlaby Road Hull HU4 7PW	Lewis Dickinson <u>Humbersidelandscaping@hotmail.com</u> Amy - 07566227595
MMB Landscapes Ltd	2 Holme Church Lane Beverly HU17 0AR	01482 575041 / 07914853141 Michelle Lazenby mmb-landscape@hotmail.com

Atkin Surfacing LTD	1 A North bar within Beverley Hu17 8AP	Lewis Atkin – 07468455344 Gary Atkin – 07379636613 Email - Gary@atkinsurfacing.com
M B Roche & Sons Ltd	28 The Weir Hessle HU13 0RU	01482 648731 Daniel Roche www.rochecivilengineering.com
Mod-Gen Construction Ltd	237 Main Road Bilton HU11 4DX	Ryan Sharp – 07984210133/01482 680442 info@Mod-Gen.co.uk
Nu-Lawn Landscapes	Welton Hall Apartment 1 1 Dale Road Welton HU15 1PE.	01482 627626 / 07768 652447 Eliott Cattaneo e.catt31@yahoo.co.uk
Pave-Away	The Builders Yard 73 Station Road Nafferton East Yorkshire YO254LS	01377 252044 Pave-away@tiscali.co.uk
PBS Construction (North East) Ltd	1 Trinity Street Kingston Upon Hull HU3 1JR	01482 211132
PJM Plant Ltd	White House Farm, Church Road, Rimswell, HU19 2BZ	Tel: 07891291273 / 01964 604324 E-mail - pjmplanthire@gmail.com Directors - Malcolm & Penelope McEachran

Resin works Hull & Yorkshire	80 Sibelius road Hull Hu4 7NN 07783195734	07783195734
S & R Groundworks	26 Wilson Street Anlaby HU10 7AN	07855 040904 sandrgroundworks@gmail.com Richard Pinder
Saltmer Construction Ltd	2 Hull Bridge Road, Beverley, HU17 9HZ	Johnny Saltmer – <u>saltmerconstruction@gmail.com</u> Johnny Saltmer – 07301505032 https://saltmerconstruction.co.uk/pages/free-quote
Total Surfaces	65 Western Gailes Way Hull HU8 9EQ	01482 715332 & 07955064101 Danny Green Info@totalsurfaces.co.uk
Wrights Civil Engineering	Main Street Hull HU2 0LA	01482 218183
Wise Streetworks & Construction Ltd	Melton Court , Gibson Lane South, Melton HU14 3HH	Paul Railton – paulrailton@wisetrmelton.com Karina Railton – info@wisetrmelton.com 07736311977/ 01482 638670

Quality Control Code 000816